


WHAT DO THE MOST ADMIRED TRADESMEN AND CONTRACTORS HAVE IN COMMON?

WEATHER GUARD® TRUCK EQUIPMENT

You know the ones. Just like you, they understand that being at the top goes beyond skill and talent. It's about projecting competence every step of the way. It starts with buying the best possible truck. From there, it's all about dressing it up with the stylish, organized security of WEATHER GUARD[®] Truck Boxes, Ladder Racks, Cab Protectors and In-Bed Storage Solutions. WEATHER GUARD[®] Truck Equipment. SAYS IT ALL[™]





WEATHER GUARD® EXCLUSIVES

Who's working hard? You, of course. But so are we. That's why we're able to offer these exclusive features that make WEATHER GUARD[®] truck boxes easier to use, more secure and even better looking. The best choice in work truck storage? We've made it an open-and-shut case.

- EXTREME PROTECTION[®] Lock tamper-resistant retracting lock helps protect against break-ins
- 90° cover opening for easy access
- Crimp-free/drill-free install mounting brackets
- 12v pass-through provides easy, weatherproof power cord access
- Heavy-duty gas springs assist for smooth opening
- Automotive-style rotary latch features smooth "one-touch" opening
- Latch linkage protection helps eliminate damage from shifting loads
- Powder coat finish years of dependability
- Full weather seal protects against the elements
- Limited Lifetime Warranty for peace of mind

ALUMINUM Looks great and withstands weather with a durable CLEAR or BLACK ARMOR TUF® POWDER COAT FINISH

STEEL Resists dents and rust with BLACK or WHITE ARMOR TUF[®] POWDER COAT FINISH













TABLE OF CONTENTS

WEATHER GUARD® EXCLUSIVES	3
PROFESSIONAL TRUCK BOXES	4
Saddle Boxes	6
Cross Boxes	8
Pork Chop Boxes	9
All-Purpose Chests	10
Lo-Side Boxes	12
—— Hi-Side Boxes	14
Super-Side Boxes	16
Truck Box Accessories	17
E-LINE [®] SADDLE BOXES	18
Gear Up™ Truck Fit Guide	20
UNDERBED BOXES	22
Steel Underbed Boxes	24
Aluminum Underbed Boxes	26
IN-BED STORAGE SOLUTIONS	28
—— PACK RAT [®] Drawer Units	30
PACK RAT [®] Drawer Units/	6 4
BED RAT [®] Sliding Platform	31
Transfer Tanks/Accessories	32
BED-MOUNTED SOLUTIONS	34
——— ATR [®] – Aluminum Truck Rack	36
Service Body Ladder Racks	38
Steel Ladder Rack	39
WEEKENDER [®] Ladder Rack	40
FAST RACK [®] System	41
PROTECT-A-RAIL® Cab Protecto	
Mounting Accessories	42
CONFIGURATIONS GUIDE	44

REPLACEMENT PARTS 47

Rolling up with WEATHER GUARD[®] Professional Truck Boxes in your vehicle commands instant respect. You're a serious professional and you want the world to know it. Fortunately, we offer many ways for you to express your credibility. Your choices will depend on how you work and how much free space you need in your truck bed. WEATHER GUARD[®] Professional Truck Boxes cover all the bases, from the classic, rugged Saddle Box to the Cross Box, Pork Chop Box and space-saving Lo-Side and Hi-Side Boxes, WEATHER GUARD[®] Professional Truck Equipment means business. KNAACK

C

RUCK BOXES



SADDLE BOXES



WEATHER GUARD[®] IS THE PRO STANDARD OF SADDLE BOXES

Like you, WEATHER GUARD® Saddle Boxes keep getting better and better. Now with more options and features than ever. Like industry-leading security with our exclusive tamper-resistant EXTREME PROTECTION® Lock. WEATHER GUARD® Saddle Boxes are the most popular truck storage option due to ease of installation, maximum bed clearance, and of course legendary durability. Constructed of either steel or aluminum diamond plate and finished with an ARMOR TUF® Powder Coat in clear, white or black that lasts for years and looks great.



weather quaro



6

VISIT WWW.YOUTUBE.COM/WEATHERGUARDSTORAGE FOR LOW-PROFILE STEEL SADDLE BOX VIDEOS!

You

Tube



CROSS BOXES



CROSS BOX KEY FEATURES

	EXTREME PROTECTION® Lock tamper-resistant retracting lock helps protect against break-ins
	Two independent covers access from either side of truck
	Automotive-style rotary latch features smooth "one-touch" opening
	Full weather seal protects against the elements
•	Powder coat finish years of dependability
	Limitod Lifotimo Warranty

6 Limited Lifetime Warranty for peace of mind

QUICK ACCESS FROM EITHER SIDE OF THE TRUCK BED

WEATHER GUARD® Cross Boxes allow access from either side of the truck with two independent covers. A productivity-aiding plus is an automotive-style latch that allows you to pop each cover open with one hand. These rugged, versatile boxes are available in steel with a Brite White or Black ARMOR TUF® Powder Coat, or in aluminum diamond plate (Clear or Black) and a full weather seal keeps out the elements. Cross Boxes can be used in combination with Lo-Side or Super-Lo Boxes for even more storage.

weather quaro





PORK CHOP BOXES

PORK CHOP BOX KEY FEATURES


- EXTREME PROTECTION[®] Lock tamper-resistant retracting lock helps protect against break-ins
- 2 90° Cover opening for easy access
- **3 Full weather seal** protects against the elements
- 4 Powder coat finish years of dependability
- 5 Limited Lifetime Warranty for peace of mind



DRIVER/PASSENGER-SIDE STANDARD 2.1 CUBIC FEET



DRIVER/PASSENGER-SIDE WIDE 3.4 CUBIC FEET



ALUMINUM

170-0-01 (driver) 171-0-01 (passenger)

170-5-01 (driver)
 171-5-01 (passenger)
 Ship Weight: 36 Lbs.

STEEL 160-3-01 (driver) 161-3-01 (passenger) Ship Weight: 53 Lbs.

ALUMINUM



173-5-01 (passenger) Ship Weight: 42 Lbs.

STEEL

162-3-01 (driver) 163-3-01 (passenger) Ship Weight: 66 Lbs.

MAKING USE OF SPACE AROUND THE WHEEL WELLS

WEATHER GUARD[®] has figured out a way to make use of otherwise unutilized truck bed space above and behind the wheel wells with these uniquely shaped boxes. They establish a great location for storing small parts and hand tools to which you often need quick, easy access. They're constructed of either steel—protected with a Brite White ARMOR TUF[®] Powder Coat finish—or aluminum diamond plate (Clear or Black). Pork Chop Boxes leave plenty of room in the truck bed for hauling around your weekend toys.


ALL PURPOSE CHESTS



A LOW-RIDER WORK HORSE

weather quard

Maximize your visibility. All-Purpose Chests sit below the bedrail, accommodating tonneau covers and lids. An angled body design allows the chest to fit in fifth-wheel trailer configurations. The cover opens to 90° for maximum access using a unique offset hinge design that still allows installation flush against the truck cab. For durability, they're built of steel and finished with Brite White or Black ARMOR TUF® Powder Coat, or diamond plate aluminum (Clear or Black).



FULL/COMPACT 12.0 CUBIC FEET

ALUMINUM



ALL PURPOSE CHESTS KEY FEATURES

1 EXTREME PROTECTION[®] Lock tamper-resistant retracting lock helps protect against break-ins

2 90° Cover opening for easy access

- 3 Automotive-style rotary latch features smooth "one-touch" opening
- **4** Unique offset hinges allows chest to lie flat against truck

5 Full weather seal protects against the elements

6 Limited Lifetime Warranty for peace of mind



STEEL

655-3-01 Ship Weight: 94 Lbs.

FULL-SIZE STANDARD





664-5-01 Ship Weight: 57 Lbs.

STEEL



Aluminum Diamond plate with Clear ARMOR TUF® Powder Coat

Aluminum Diamond plate with Black ARMOR TUF® Powder Coat

Steel with Brite White ARMOR TUF® Powder Coat

Steel with Black ARMOR TUF[®] Powder Coat



FULL-SIZE EXTRA WIDE

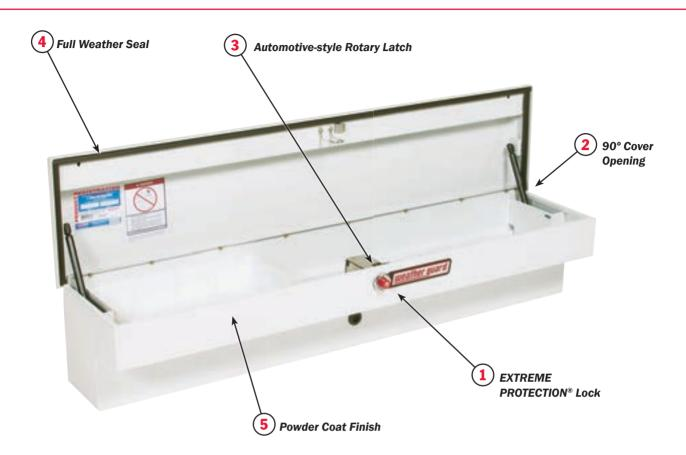




Ship Weight: 134 Lbs.

11

LO-SIDE BOXES



QUICK ACCESS FROM THE BEDRAILS

WEATHER GUARD[®] Lo-Side Boxes mount over the bedrails of your truck and keep critical tools and parts at your fingertips. Their easy installation utilizes mounting brackets that do not require drilling into the rails. The design and location on the truck bed aren't the only attributes that keep you productive—you can get inside with just one hand using an automotive-style latch. The durable Lo-Side is available in steel, and protected by an ARMOR TUF[®] Powder Coat finish in either Brite White or Black, or diamond plate aluminum (Clear or Black). The Lo-Side from WEATHER GUARD[®] can also be used separately or in combination with Cross Boxes or Saddle Boxes.

weather quard




LO-SIDE BOXES KEY FEATURES

1 EXTREME PROTECTION[®] Lock tamper-resistant retracting lock helps protect against break-ins

2 90° Cover opening for easy access

- 3 Automotive-style rotary latch features smooth "one-touch" opening
- **4** Full weather seal protects against the elements

5 Powder coat finish years of dependability



13¹/2" **LO-SIDE LONG** 131/2 13 ALLIMINUM STEEL 73/4

NOTE: This product has different dimensions for ALUMINUM and STEEL.

LOW-PROFILE SIDE – SHORT 3.2 CUBIC FEET 11¾



4.5 CUBIC FEET

11



164-0-01 164-5-01 Ship Weight: 74 Lbs. STEEL

6.4 CUBIC FEET

ALUMINUM

6.2 CUBIC FEET 165-3-01 Ship Weight: 108 Lbs.

ALUMINUM

180-0-01 (driver) \bigcap 181-0-01 (passenger) Ship Weight: 41 Lbs.

ALUMINUM

180-5-01 (driver) 181-5-01 (passenger) Ship Weight: 41 Lbs.

ALUMINUM

178-0-01 (driver) 179-0-01 (passenger) Ship Weight: 46 Lbs.

ALUMINUM

178-5-01 (driver) 179-5-01 (passenger) Ship Weight: 46 Lbs.

13

STEEL

186-3-01 Ship Weight: 72 Lbs.

Aluminum Diamond plate with Clear ARMOR TUF® Powder Coat

Aluminum Diamond plate with Black ARMOR TUF® Powder Coat

Steel with Brite White ARMOR TUF® Powder Coat

Steel with Black ARMOR TUF® Powder Coat










HI-SIDE BOXES




ADDING STORAGE WHILE PRESERVING BED SPACE

Even the best can get better. That's why we keep pushing our engineers to top themselves. And so they have. Now our class-leading WEATHER GUARD® Hi-Side Truck Boxes deliver even greater protection. From the elements. From vandalism. New WEATHER GUARD® Hi-Sides are built to outlast the competition, just like you—hard-working construction pros. Skilled tradespeople. Field service and municipal workers who need quick access to valuable tools, equipment and parts while keeping the truck bed open for supplies. You never stop. Neither do we.



weather quard



12¾"H x 29"W

WWW.WEATHERGUARD.COM

14





- 1 **NEW Drill resistant lock core** helps protect against break-ins
- 2 NEW Gutter design channels rain and snow off box to keep contents dry
- 3 NEW Removable parts bin keeps small items organized
- A NEW Tool-less quick release doors adjust from 90° to 180° with QuickClips, no tools required
- 5 NEW Convenient attachment point secures materials and tools in pickup bed
- 6 **3-Point latching system** helps protect against theft and weather
- 7 Powder coat finish years of dependability
- 8 Limited Lifetime Warranty for peace of mind

RECOMMENDED ACCESSORIES

Adjustable Shelf Accessory (pg. 17)



Parts Cabinet Accessory (pg. 17)



16"

131/4



- Ship Weight: 136 Lbs.
- Door Opening Measures: 12¾"H x 45"W

SUPER-SIDE BOXES

SUPER-SIZE YOUR STORAGE

Super-Side versions of the WEATHER GUARD® Hi-Side are available-whether you choose the steel or diamond plate aluminum version-with all of the same features that the Hi-Sides offer. A Super-Side version of the steel Hi-Side is available, providing an extra 2 inches of height and 3 inches of depth. A Jumbo Super-Side version of the steel Hi-Side is also available, with 6 more inches of width and 6 more inches of height for a whopping 21.4 cubic feet capacity. An extra-large Super-Side version of the aluminum Hi-Side is available. too, with an extra 2 inches of height and 3 inches of depth.





VISIT WWW.YOUTUBE.COM/WEATHERGUARDSTORAGE FOR HI-SIDE BOX VIDEOS!



TRUCK BOX ACCESSORIES

KEEP YOUR TOOLS AND EQUIPMENT ORGANIZED AND EASY TO ACCESS



17

E-LINE[®] SADDLE BOX



INDUSTRY-LEADING FEATURES FOR SMALL CONTRACTORS AND REMODELERS

Now contractors of any size can step up to the quality and image of WEATHER GUARD[®] with the new E-LINE[®] Saddle Box. Extraordinary value from the experts in truck storage, E-LINE[®] features a secure locking system, ergonomic paddle handle, a convenient toolbox with removable tray. Durability is assured with heavy-duty aluminum diamond plate construction, and Clear or Black ARMOR TUF[®] Powder Coat finish. Rest assured that E-LINE[®] is backed by a Limited 10-Year Warranty!





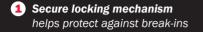
weather quar

VISIT WWW.YOUTUBE.COM/WEATHERGUARDSTORAGE FOR E-LINE® SADDLE BOX VIDEOS!





E-LINE[®] SADDLE BOX KEY FEATURES



2 Ergonomic paddle handle with automotive style latches allows for smooth "one-touch" opening

3 "Easy-Find" organization includes removable toolbox, lift-out tray

4 Under-shelf storage maximizes box organization

5 Full weather seal protects against the elements

6 Limited 10-Year Warranty quality assured



Secure Paddle Handle



90° Cover Opening



"Easy Find" Organization

Aluminum Diamond plate with Clear ARMOR TUF® Powder Coat



Aluminum Diamond plate with Black ARMOR TUF[®] Powder Coat



E-LINE® Saddle Box in black (143-5-01)

GEAR UP[™] TRUCK FIT GUIDE

Aluminum Boxes available in Clear or Black ARMOR TUF® Powder Coat.

Steel Boxes available in Brite White ARMOR TUF[®] Powder Coat (select models also available in Black). Coating Choice Options: X=0(Clear) or X=3(Brite White) or X=5(Black)

			5'FLEFSDE 6'FLEFSDE 6'FLEFSDE 6'FLEFSDE 6'8' BED 6'8' BED 6 BED 8'BED										6'STYLESIDE		
	ALUMINUM STEEL		CHEV	(ROLET)RADO	CHEVROLET SILVERADO		DODGE DAKOTA		DODGE RAM		FORD RANGER				
FULL-SIZE EXTRA WIDE		116- <mark>X</mark> -02				•	•			•	•				
	117- <mark>X</mark> -02					•	•			•	•				
FULL-SIZE EXTRA DEEP		128- <mark>X</mark> -01				•	•				•				
	123- <mark>X</mark> -01					•	•				•				
FULL-SIZE STANDARD		126- <mark>X</mark> -02				•	•			•	•				
	127- <mark>X</mark> -02					•	•			•	•				
FULL-SIZE LOW-PROFILE		120- <mark>X</mark> -01			•	•	•			•	•				
	121- <mark>X</mark> -01				•	•	•			•	•				
E-LINE [®] SERIES	143- <mark>X</mark> -01					•	•			•	•				
COMPACT – DEEP		136- 3 -01	•	•				•	•			•	•		
COMPACT DEEL	137- <mark>X</mark> -01		•	•				•	•			•	•		
COMPACT – STANDARD		156- <mark>X</mark> -01	•	•				•	•			•	•		
	154- <mark>X</mark> -01		•	•				•	•			•	•		
COMPACT - LOW-PROFILE		130- <mark>X</mark> -01	•	•				•	•			•	•		
	131- <mark>X</mark> -01		•	•				•	•			•	•		
FULL-SIZE EXTRA WIDE		115-3-01				•	•			•	•				
I ULEGIZE ENTRA WIDE	114- <mark>X</mark> -01					•	•			•	•				
FULL-SIZE STANDARD		125- <mark>X</mark> -01			•	•	•			•	•				
I GLEGIZE STANDARD	124- <mark>X</mark> -01				•	•	•			•	•				
		645- <mark>X</mark> -01	•	•	•	•	•	•	•	•	•	•	•		
COMPACT	C11 V 01	010/01				-	-	-	-	-	-				

COMPACT		645- <mark>A</mark> -01	•	•	•	•	•	•	•	•	•	•	•
COMPACE	644- <mark>X</mark> -01		•	•	•	•	•	•	•	٠	•	•	•
		655-3-01				•	•		•		•		
FULL/COMPACT	654- <mark>X</mark> -01					•	•		•		•		
		665- <mark>X</mark> -01				•	•				•		
FULL-SIZE STANDARD	664- <mark>X</mark> -01					•	•				٠		
		675-3-01			•	•	•		٠	٠	•	٠	٠
FULL/COMPACT	674- <mark>X</mark> -01				•	•	•		٠	٠	•	•	•
		685-3-01					•				•		
FULL-SIZE EXTRA WIDE	684- <mark>X</mark> -01						•				•		



•	•		•	•	•				•	•			•	•			•	•
٠	•		•	•	•				•	•			•	•			•	•
	•		•	•	•			•	•	•			•	•			•	•
	•		•	•	•			•	•	•			•	•			•	•
٠	•		•	•	•				•	•			•	•			•	•
						•	•				٠	•			•	•		
						•	•				•	•			•	•		
						•	•								•	•		
						٠	•								•	•		
						•	•				•	•			•	•		
						•	•				•	•			•	•		
•	•		•	•	•				•	•				•			•	•
•	•		•	•	•				•	•				•			•	•
•	•		•	•	•				•	•			•	•			•	•
•	•		•	•	•				•	•			•	•			•	•
•	•	•	•	•	•	•	•	•	•	•			•	•	•	•	•	•
•	•	•	•	•	•	•	•	•	•	•			•	•	•	•	•	•
			•	•	•				•	•				•				•
			•	•	•				•	•				•				•
			•						•	•								
			•						•	•								
•	•	•	•	•	•			•	•	•			•	•			•	•
•	•	•	•	•	•			•	•	•			•	•			•	•
			•							•								
			•							•								
						1	1	1		1						1]




NOTE: THIS GUIDE APPLIES TO 2005 AND NEWER MODEL YEAR VEHICLES. YOU SHOULD MEASURE YOUR VEHICLE TO MAKE SURE YOUR WEATHER GUARD® TRUCK BOX WILL FIT.

WEATHER GUARD[®] Underbed Boxes are designed to take whatever you and the elements dish out. These rugged storage boxes keep larger heavy items and tools accessible when you need them, and safely out-of-sight when you don't. Designed for heavy-duty trucks and semis, WEATHER GUARD[®] Underbed Boxes are available in a range of sizes from mini to jumbo, steel and aluminum, and backed by a Limited Lifetime Warranty.

UNDERBE



STEEL UNDERBED BOXES



WIDE SELECTION OF SIZES FOR YOUR NEEDS

WEATHER GUARD[®] Steel Underbed Boxes come in three size groupings: compact, standard and jumbo. A Brite White or Black ARMOR TUF[®] Powder Coat enhances the durability of these boxes' heavy-gauge steel. Steel Underbed Boxes are supplied with an aluminum door and hinge for superior resistance from rust and corrosion.





2.3 CUBIC FEET

525-3-02 525-5-02

Ship Weight: 45 Lbs.

Door Opening Measures: 10¹/₂"H x 22¹/₂"W





STANDARD UNDERBED

4.5 CUBIC FEET

(241/s"L x 181/4"W x 181/s"H)

Door Opening Measures:

Ship Weight: 60 Lbs.

14½"H x 22½"W

JUMBO UNDERBED

524-3-02

524-5-02

184

5.6 CUBIC FEET

530-3-02 530-5-02

(30½"L x 18¼"W x 18½"H)

Ship Weight: 70 Lbs.

Door Opening Measures: 14½"H x 28½"W

6.7 CUBIC FEET

536-3-02

536-5-02 (shown) Ship Weight: 82 Lbs.

Door Opening Measures: 14¹/₂"H x 34³/₄"W

9.1 CUBIC FEET

) 548-3-02 548-5-02 (48⁺/₂"L x 18⁺/₄"W x 18⁺/₇"H)

Ship Weight: 100 Lbs. **Door Opening Measures:** $14\frac{1}{2}$ "H x $46\frac{1}{4}$ "W

11.2 CUBIC FEET



560-5-02 (60½"L x 18¼"W x 18½"H) Ship Weight: 135 Lbs.

Door Opening Measures: 14½"H x 58¼"W

16.2 CUBIC FEET



550-5-02 (48¹/s"L x 24¹/4"W x 24¹/s"H)

Ship Weight: 145 Lbs.

Door Opening Measures: 201/2"H x 461/4"W

20.2 CUBIC FEET

562-5-02 (60½°°L x 24¼°°W x 24½°°H)

Ship Weight: 181 Lbs.

Door Opening Measures: 201⁄2"H x 581⁄4"W

STEEL UNDERBED BOX KEY FEATURES

1 Gutter design & weather stripping easy and positive door closure that protects against the elements

2 **3-point latching system** for optimum security and weather resistance

3 Stainless Steel D Handle for easy and positive door closure, and added protection against break-ins

4 Tool-less quick release drop down door full and easy access, adjusts from 90° to 180°

5 Powder coat finish years of dependability

6 Limited Lifetime Warranty for peace of mind




365%

Door Opening Measures: 20¹/₂"H x 34¹/₄"W



ALUMINUM UNDERBED BOXES



UNITS PROVIDE DURABILITY AT LIGHTER WEIGHT

WEATHER GUARD® Aluminum Underbed Boxes are available in compact, standard and jumbo versions to meet your specific needs. Clear or Black ARMOR TUF® Powder Coat finishes extend the ruggedness of the diamond plate aluminum.







WEATHER STRIPPING protects contents from the weather.



STAINLESS STEEL D HANDLE With Drill-resistant Lock Core





COMPACT UNDERBED

2.4 CUBIC FEET

622-0-02 622-5-02

Ship Weight: 24 Lbs.

Door Opening Measures: 9¼"H x 19¼"W

ALUMINUM UNDERBED BOX KEY FEATURES

- **1** Gutter design & weather stripping easy and positive door closure that protects against the elements
- **2** 3-point latching system for optimum security and weather resistance
- 3 Stainless Steel D Handle for easy and positive door closure, and added protection against break-ins
- **4** Tool-less quick release drop down door full and easy access, adjusts from 90° to 180°
- **5** Powder coat finish years of dependability
- 6 Limited Lifetime Warranty for peace of mind



STANDARD UNDERBED





Door Opening Measures: 131/2"H x 191/4"W



631-0-02 631-5-02 (301/8"L x 18"W x 18"H) Ship Weight: 42 Lbs.

Door Opening Measures: 1.3½"H x 25¼"W

JUMBO UNDERBED





Ship Weight: 65 Lbs. **Door Opening Measures:**

19½"H x 31¾"W

6.5 CUBIC FEET

636-0-02 (shown) 636-5-02

(365/s"L x 18"W x 18"H) Ship Weight: 47 Lbs.

Door Opening Measures: 131⁄2"H x 311⁄4"W

8.6 CUBIC FEET

648-0-02 (481/s"L x 18"W x 18"H) Ship Weight: 62 Lbs.

Door Opening Measures: 131⁄2"H x 431⁄4"W

11.2 CUBIC FEET



Ship Weight: 76 Lbs.

Door Opening Measures: 13½"H x 55¼"W

16 CUBIC FEET

650-0-02 (48½"L x 24"W x 24"H)

Ship Weight: 81 Lbs.

Door Opening Measures: 19½"H x 43¼"W

20 CUBIC FEET

662-0-02 (shown) (601/s"L x 24"W x 24"H)

Ship Weight: 100 Lbs.


Door Opening Measures: 19½"H x 55¼"W

IN-BED STORAGE

What separates the average hard workers from the top dogs? Those who stand out address challenges with creative solutions. Same goes for WEATHER GUARD[®] In-Bed Storage. These smartly designed, durable components serve specific needs across a wide spectrum of trades and types of businesses. Whether you need a convenient fueling source for diesel-powered equipment or bed-mounted storage, you can depend on WEATHER GUARD[®] Truck Equipment for best-in-breed, specialized add-ons.



PACK RAT[®] Drawer Units



PAGE 30

BED RAT® Sliding Platform



PAGE 31

Transfer Tanks/Accessories



WEATHER GUARD[®] TRUCK EQUIPMENT. SAYS IT ALL[™]

PACK RAT[®] DRAWER UNITS



HEAVY-DUTY STORAGE KEEPS BED SPACE OPEN AND YOU ORGANIZED

The Heavy-Duty PACK RAT[®] drawer units can be mounted inside the rear of the vehicle and give you easy access to large tools and supplies while leaving floor space open. These rugged units are constructed of 14-gauge steel on the top and sides, giving you a 750 pound load rating and placing them among the sturdiest items in the back of your truck.

STANDARD DRAWER UNIT

305-3

1 compartment, 6 dividers. Each Compartment: 5"H x 9¾"W x 45"L



Ship Weight: 106 Lbs.

STANDARD DRAWER UNIT

308-3 (white) \ 308-5 (black)
4 compartments, 24 dividers.
Each Drawer Compartment: 5"H x 9¾"W x 45"L




STANDARD DRAWER UNIT

306-3 2 compartments, 12 dividers. **Each Compartment:** 5"H x 9¾"W x 45"L



STANDARD DRAWER UNIT

335-3 1 compartment, 6 dividers. **Each Drawer Compartment:** 8½"H x 9¾"W x 45"L




STANDARD DRAWER UNIT

307-3 3 compartments, 18 dividers. **Each Drawer Compartment:** 5"H x 9¾"W x 45"L




STANDARD DRAWER UNIT

336-3 2 compartments, 12 dividers. **Each Drawer Compartment:** 8½°H x 9¾°W x 45°L









DRAWER DIVIDERS 300

DRAWER DIVIDERS 302




BED RAT[®] SLIDING PLATFORM

BED RAT® KEY FEATURES

1 Heavy-duty rollers support maximum loads

- 2 Heavy-duty platform supports 750 lbs.
- **3** Platform extends 70% easy access, large work area
- 4 Side and back pack panels keep items from rolling off
- 5 Limited Lifetime Warranty unparalleled quality



GAIN IN EXTRA WORK SPACE FROM THE BED Grabbing tools or parts as you need them during the course of a project is always easier when they're elevated. The BED RAT® Sliding Platform from WEATHER GUARD® works with PACK RAT® Drawer Unit allowing you to pull items toward you from the cargo area, either from the side or rear of the vehicle, creating an additional work space.

BED RAT® SLIDING PLATFORM

3200


68"L x 44¾"W x 4¾"H

FITS: Chevy full-size short-bed and short-bed sport side. Chevy Colorado, Dodge Dakota, 61/2-foot bed, Dodge fullsize short-bed, Ford Ranger, 6-foot bed, Ford short-bed and flare side and Toyota Tundra, short bed.



BED RAT® SLIDING PLATFORM

3400 90"L x 44¾"W x 4¾"H FITS: Chevy, Dodge, Toyota and Ford full-size pickups.



TRANSFER TANKS



FOR TRANSPORTING DIESEL FUEL

WEATHER GUARD® Transfer tanks offer a safer mode of transporting diesel fuel to your jobsite and beyond. L-shaped tanks are designed to be used with Cross Boxes and Saddle Boxes only; rectangular tanks are designed for full-size pickup trucks. Ranging in capacity form 50-110 gallons, WEATHER GUARD® Transfer Tanks feature full arc-welded, heavy 14 gauge steel construction for long-lasting durability. The interior baffle design reduces fuel movement and provides extra tank reinforcement. The lockable vented filler cap prevents excessive pressure build-up and the threaded filler neck accepts standard 2" threaded pipe. Installation is easy using the heavyduty lifting loops and secure plate-steel flange bed mounting points. All tanks are protected with Brite White ARMOR TUF® Powder Coat Finish for years of durability, and backed by a Limited Lifetime Warranty.

STEEL TRANSFER TANK

350-3-01

For compact pickups. May be used in combination with WEATHER GUARD® Cross and Saddle Boxes.

11* 14¹/₄* 14¹/₄* 19* 7³/₄ 30* 32¹/₄*

Ship Weight: 131 Lbs.

weather guard

TRANSFER TANK KEY FEATURES

1 Vented filler cap prevents excessive pressure build-up

2 Interior baffle design reduces fuel movement

3 Limited Lifetime Warranty for peace of mind

STEEL TRANSFER TANK

352-3-01

For full-size short-bed pickups, Dodge Dakota and Toyota Tundra. May be used in combination with WEATHER GUARD® Cross and Saddle Boxes.



Ship Weight: 164 Lbs.



STEEL TRANSFER TANK 90 GAL. CAPACITY

354-3-01

For full-size pickups. May be used in combination with WEATHER GUARD® Cross and Saddle Boxes.



Ship Weight: 185 Lbs.

STEEL TRANSFER TANK 100 GAL. CAPACITY

358-3-01

For full-size pickups.



Ship Weight: 152 Lbs.

STEEL TRANSFER TANK 110 GAL. CAPACITY

360-3-01

For full-size pickups. May be used in combination with WEATHER GUARD® Cross and Saddle Boxes.



Ship Weight: 219 Lbs.

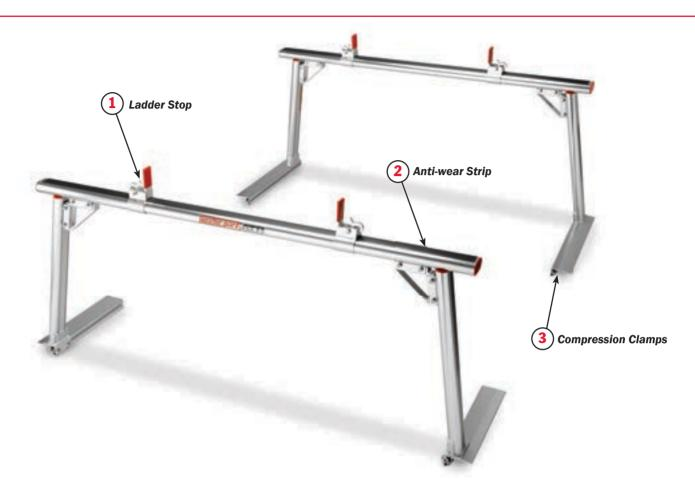
BED-MOUNTED SOLUTIONS

KNAACK

WEATHER GUARD[®] Bed-Mounted Solutions make your job easier and safer — no matter what it is. Our wide range of bed-mounted components for both pickups and service-body trucks is designed for durability, stability, versatility and ease of installation. Ladder racks. Service body racks. Cab protectors. Even a conduit carrier. With most available in either steel or aluminum and a variety of finishes, they look good and work hard. Just like you.



ATR[®] ALUMINUM TRUCK RACK



SECURE TRANSIT AND STORAGE

There are a couple of aspects of security above the truck bed. You need to keep your ladders and equipment secure both in transit and in storage. The WEATHER GUARD® ATR (Aluminum Truck Rack) comes in versions that fit either compact or full-size pickups and are constructed with several design extras sure to provide years of secure transit and storage, no matter what your specific needs are.

weather quard



WWW.WEATHERGUARD.COM

36

ATR® ALUMINUM TRUCK RACK KEY FEATURES




2 Anti-wear strip protects ladders and materials

3 Compression clamps easily secures rack to top of truck bed

4 Triple-wall reinforcement rigidity, durability

5 Limited Lifetime Warranty for peace of mind



4 uprights, 4 mounting bases, 2 cross members, 4 ladder stops Ship Weight: 61 Lbs.

ACCESSORY SIDE RAILS

1211

For full-size pickups with 6.5' beds and all compact pickups.

INCLUDES: 2 side rails 1 front cross member Ship Weight: 46 Lbs.



ACCESSORY SIDE RAILS

1210

For full-size pickups with 8' beds.


INCLUDES: 2 side rails 1 front cross member

Ship Weight: 52 Lbs.

ACCESSORY CROSS MEMBER

1215

FITS: 1210 and 1211 Accessory Side Rails only. Ship Weight: 12 Lbs.





ACCESSORY QUICK RELEASE

1218

Allows quick removal of rear cross member (2 each.)

FITS: 1210 and 1211 Accessory Side Rails only. Ship Weight: 2 Lbs.



37

STEEL SERVICE BODY RACK

STEEL SERVICE BODY RACK LOAD CAPACITY 1000 LBS.

1225

For full-size steel service bodies. INCLUDES: legs, side rails and cross members. Ship Weight: 233 Lbs.





KEY FEATURES

WEATHER GUARD[®] Truck Equipment offers the same quality and durability on our Steel Service Body Rack as on our other field-proven racks.

> NOTE: Do not mount on aluminum, plastic, fiberglass or top-opening service body trucks: Mount only on steel service bodies.

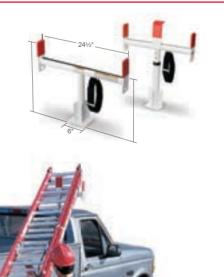
ALUMINUM SERVICE BODY RACK

ALUMINUM SERVICE BODY RACK LOAD CAPACITY 200 LBS.

1425-3

For full-size and compact service body trucks on both driver and passenger sides. Front post adjusts $21\%_{4}$ ". $35\%_{4}$ " Rear post is stationary at $21\%_{4}$ " (shown left) Front post adjusts 16".30"

Rear post is stationary at 16¼" (shown right) Ship Weight: 22 Lbs.



KEY FEATURES

- The WEATHER GUARD[®] Aluminum Service Body Rack is designed to make loading or unloading a ladder a "one-person" job.
- 2 Front post adjusts in height and swivels to allow for easy positioning of ladder during removal or placement

Both posts have a wide mounting

NOTE: Do not mount on an aluminum plastic or fiberglass service body. Mount on steel service body only.



WWW.WEATHERGUARD.COM

38

STEEL LADDER RACK

KEY FEATURES

- **1** Load capacity rating is 1,000 lbs. Capacity is increased to 1,500 lbs. when using the Accessory Screen on page 43.
- 2 Legs are made of formed 1" x 2", 14-gauge steel wall tubing. The side rails are 1" x 1½", 11-gauge wall tubing. Cross members are made of formed 7- and 12-gauge steel.
- 3 Includes 4 legs, 3 cross members and 2 side rails.
- 4 Ford Super Cab Super Duty, GM, Dodge and Ford F-150 extended cab require separate purchase of Model 1247 Airfoil on page 43.



ADJUSTABLE LEG SOCKET allows easy positioning of the leg for proper fit to truck bed.

CLAMP DESIGN of bracket of front (and accessory) cross

them where the load dictates.

member allows you to put



REMOVABLE PIN on rear cross member allows you to quickly take off the rear cross member for loading large materials.



TIE-DOWN BRACKET can be bolted wherever you wish.







FOR COMPACT PICKUPS - SHORT BED

1345

For short-bed compact pickups. INCLUDES: legs, side rails and cross members. Ship Weight: 155 Lbs.



FOR COMPACT PICKUPS - LONG BED

1375

For long-bed compact pickups.

INCLUDES: legs, side rails and cross members.

Ship Weight: 167 Lbs.



FOR FULL-SIZE PICKUPS - SHORT BED

1245

For short-bed full-size pickups and Toyota Tundra.

INCLUDES: legs, side rails and cross members. Ship Weight: 159 Lbs.



FOR FULL-SIZE PICKUPS - LONG BED

1275

For long-bed compact pickups.

INCLUDES: legs, side rails and cross members. Ship Weight: 171 Lbs.



WEEKENDER® LADDER RACK



KEY FEATURES

- Easy on, easy off for that occasional need to carry a ladder or long material.
- 2 Uprights should be removed when not in use.
- Adjustable, tubular steel pockets bolt into the side of the truck bed.
 A set-screw holds the upright in place.
- 4 Load bar is adjustable to accommodate the varied widths of ladders.
- 5 Constructed of 1¹/₂" x 1¹/₂", 14-gauge wall steel tubing.
- 6 Joints are fully arc-welded.
- Mounting bracket allows WEEKENDER[®] Ladder Rack to be installed on driver side or curb side of truck.

ANGULAR LOAD CAPACITY 250 LBS

1475

For '95 and newer pickups, Chevy, Dodge, Ford and Toyota Tundra.

Ship Weight: 52 Lbs



HORIZONTAL LOAD CAPACITY 250 LBS.

1450

For '95 and newer pickups, Chevy, Dodge, Ford and Toyota Tundra.

Ship Weight: 56 Lbs.



WWW.WEATHERGUARD.COM

40

FAST RACK[®] SYSTEM

KEY FEATURES

- 1 Works great with bedliners because it mounts on the bed rails.
- 2 Assembles and installs in approximately one hour.
- Consists of two welded leg, rail and base assemblies, one for the driver side and one for the passenger side. The front piece of each rail is bolted to the welded assembly for each side.
- Constructed of 7-gauge steel bottom rails that add strength to the bed rails on a pickup.

5 Requires separate purchase of cross member kit. Cross member kits are specific for Chevy, Dodge, Ford and Ford Super-Duty full-size pickups.

6 Contoured legs for greater stability.

FOR GMC/CHEVROLET VEHICLES

1281

Cross Member Kit for '95 to current GM full size 8' bed pickups (excluding 3500 HD).

INCLUDES: front, middle and rear.

Ship Weight: 34 Lbs.

FOR DODGE VEHICLES

1282 – Cross Member Kit for all '94 to '01 and '02 Model 2500 and 3500 Dodge full size 8' bed pickups.

1287 – Cross Member Kit for '02 Model 1500 and all '03 and newer Dodge full-size pickups.

BOTH INCLUDE: front, middle and rear.


Ship Weight: 34 Lbs.

ACCESSORY CAB SCREEN

1285

Cab Screen clamps to leg of rack with no drilling required.

Ship Weight: 34 Lbs.



FAST RACK

LOAD CAPACITY 1000 LBS.

1280

For full-size 8' bed domestic pickups. (shown with typical Cross Member Kit installed.)



FOR FORD STANDARD DUTY VEHICLES

1283

Cross Member Kit for '97 and newer Ford full-size 8' bed pickups.

INCLUDES: front, middle and rear.

Ship Weight: 33 Lbs.



FOR FORD SUPER DUTY VEHICLES

1284

Cross Member Kit for '99 and newer Super Duty Ford 8' bed pickups.

INCLUDES: front, middle and rear.

Ship Weight: 34 Lbs.

Will not fit Ford Super Duty four-door crew cab vehicles.

ACCESSORY CROSS MEMBER

1060-5

Accessory cross member makes it easier to haul shorter and more flexible materials or shorter ladders on your ladder rack.

Ship Weight: 10 Lbs.





PROTECT-A-RAIL® CAB PROTECTORS/ACCESSORIES

FOR COMPACT PICKUPS

1910-3-01 (white) 1910-5-01 (black)

Steel Screen cab protector mounts to the bed of a mini pickup. Installation hardware provided.

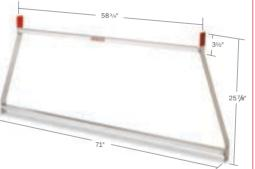


Ship Weight: 42 Lbs.

FOR FULL-SIZE PICKUPS

1907-0-02

Aluminum frame cab protector. Features a lightweight extruded aluminum frame. (Requires separate purchase of Installation Kit.)



Ship Weight: 19 Lbs.

FOR FULL-SIZE PICKUPS

1906-3-02 (white) 1906-5-02 (black) Punched steel screen cab protector. (Requires separate purchase of Installation Kit.) 2576

Ship Weight: 33 Lbs.



Improved Fit on Full-Size Pickups




WWW.WEATHERGUARD.COM

FOR FULL-SIZE PICKUPS

1905-0-02

Aluminum frame cab protector. Features a lightweight extruded aluminum frame with 14-gauge steel louvers. (Requires separate purchase of Installation Kit.)




Ship Weight: 33 Lbs.

FOR FULL-SIZE PICKUPS

1904-3-02 (white) 1904-5-02 (black)

Steel louvered cab protector. Features a steel frame and 14-gauge steel louvers. (Requires separate purchase of Installation Kit.)



Ship Weight: 46 Lbs.

FOR FULL-SIZE PICKUPS



ACCESSORIES FOR MOUNTING WARNING LIGHTS & LADDERS FOR 1908



0

~

1913-3. 1913-5

newer Toyota Tundra

1915-3-01, 1915-5-01

Ship Weight: 15 Lbs.

Ship Weight: 14 Lbs.

'97 and newer Ford F-150, 2007 and

'99 and newer Super Duty F-250/F-350

'96 and older F-150/F-250/F-350

INSTALLATION KITS

All full-size PROTECT-A-RAIL® Cab Protector models require separate purchase of Installation Kit. Each kit is designed to custom fit your vehicle.

1916-3, 1916-5 1912-3-01, 1912-5-01 '99 and newer Silverado Ship '94 and newer Weight: 14 Lbs. Ship Weight: 13 Lbs.

> 1914-3, 1914-5

•00 and older CK

Ship Weight: 13 Lbs.

Will not fit GM & Chevy 3500 HD.

ACCESSORY CAB SCREEN FOR FULL-SIZE PICKUPS

1259


j.

_

0

2

Fits both the 1245 and 1275 series racks. Not available for Dodge Dakota.



Ship Weight: 35 Lbs.

ACCESSORY CROSS MEMBER



1060-5

Fits the 1245, 1275, 1345 & 1375 series racks. Accessory cross member makes it easier to haul shorter and more flexible materials or shorter ladders on your ladder rack.

Ship Weight: 10 Lbs.

ALUMINUM CONDUIT CARRIER

Keep your conduit safe, secure and clean with our lightweight and durable Conduit Carrier.

237

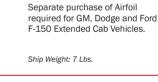
Conduit Carrier Ship Weight: 40 Lbs.



238

6" Extension Ship Weight: 4 Lbs.





1247

Mounting Bracket

AIRFOIL FOR USE WITH MODEL 1245 & 1275



Separate purchase of Airfoil required for Ford Super Cab Super Duty Vehicles.

Ship Weight: 5 Lbs.

MAKE-YOUR-OWN CONDUIT CARRIER

239

1246

PVC not included. Separately purchase a section of standard 6" PVC (9ASTM D2665) plastic drain pipe. Coordinate the length of the PVC with the length of conduit you'll be carrying.

Ship Weight: 4 Lbs.





CONFIGURATIONS GUIDE

TUNDRA COMPLETE UPFIT

LO-SIDE BOXES (2) 174-0-01 (page 12)

ATR® 1200 (page 36), 1210 Rails (page 37)

PACK RAT[®] 338-3 (page 31)

SADDLE BOX 127-0-02 (page 6)



LOW-PROFILE UPFIT

LOW-PROFILE SADDLE BOX 121-0-01 (page 7)

LOW-PROFILE SIDE BOXES 180-0-01, 181-0-01 (page 13)





WWW.WEATHERGUARD.COM



SMALL CONTRACTOR/ REMODELER UPFIT

E-LINE[®] SADDLE BOX 143-0-01 (page 18)

TRANSFER TANK UPFIT

PROTECT-A-RAIL® 1908 (page 42)

TRANSFER TANK 354-3-01 (page 33)

SADDLE BOX 126-3-02 (page 6)

FORD F150 COMPLETE UPFIT

HI-SIDE BOXES (2) 390-0-02 (page 15)

HEAVY-DUTY STEEL LADDER RACK 1275 (page 39)

PACK RAT[®] 338-3 (page 36)

CONFIGURATIONS GUIDE

ALUMINUM HI-SIDE BOX UPFIT

HEAVY-DUTY LADDER RACK 1275 (page 39)

HI-SIDE BOXES (2) 390-0-01 (page 15)



WEEKENDER® UPFIT

WEEKENDER® LADDER RACK

1475 (page 40)

SADDLE BOX 127-0-02 (page 6)



COMPACT TRUCK UPFIT

LO-SIDE BOXES (2) 174-0-01 (page 12)

PROTECT-A-RAIL® 1910-3-01 (page 42)



WWW.WEATHERGUARD.COM



REPLACEMENT PARTS

LOCKS

7838-2PK - EXTREME PROTECTION® Retrofit Lock Kit

Dual Locks fit current and retro fit older Cross, Saddle, Lo-Side, Pork Chop Boxes

7748-1PK - EXTREME PROTECTION® Replacement Lock Kit

Single Lock for Current Cross, Saddle, Lo-Side, Pork chop & All-Purpose Chests

CARLES

7069-2PK - 14" Cables

FITS: All standard-size steel and aluminum Hi-Sides

7071-2PK - 16" Cables

FITS: All steel & Aluminum Super-Side Boxes except 297-3 Jumbo Super-Side. Any 18" high Underbeds, current aluminum and old-style steel



7081-1PK - Paddle-Handle Latch & Lock Kit

FITS: Older Hi-Sides, current aluminum Underbeds, older steel Underbeds

7106-1PK - Striker Plate Kit

FITS: Three generations Cross, Saddle, Lo-Side, Pork Chop, All-Purpose Chests



ΡΔΙΝΤ

886-1CN - White Aerosol Touch-up paint For touchup on all WEATHER GUARD® White Products

887-1CN - Black Aerosol Touch-up paint For touchup on all WEATHER GUARD® Black Products



BLIND FASTENERS

7998-20PK - 1/4" Blind Fasteners (20)

Rigid fastening on sheet metal, fiberglass and plastic

999-20PK - 5/16" Blind Fasteners (20)

Rigid fastening on sheet metal. fiberglass and plastic



7998-10PK - 1/4" Blind Fasteners (10) Rigid fastening on sheet metal.

fiberglass and plastic

999-10PK - 5/16" Blind Fasteners (10) Rigid fastening on sheet metal. fiberglass and plastic



FILL CAP 355-1PK - Fill Cap FITS: Transfer

Tanks



GAS SPRINGS 2PK



7009-2PK

FITS: 121-X-01, 123-X-01, 123, 123-X, 127-X-01, 127, 127-X R-127 131-X-01 137-X-01, 137, 137-X, 147-X-01, 154-X-01, 6212-5.

7249-2PK

FITS: 117-X-01, 117, 117-X, R-117, 126-X-01, 126-X, R-126, 128-X-01, 128-X.

7917-2PK

FITS: 114-X-01, 114, 114-X, 114-B, 124-X-01, 124, 124-X, 124-B, 134, 134-X, 134-B, 153, 153-X, 153-B, 159, 159-X, 159-B, 191, 193.

900-2PK

FITS: 125-X-01, 125-X, R-125. R-125-B 135-X R-135 155-X R-155.

7095-2PK

FITS: 160-X-01, 161-X-01, 164-X-01, 165-X-01, 166-X-01, 170-X-01, 170. 170-X. 171-X-01. 171. 171-X. 172-X-01, 172, 172-X, 173-X-01, 173, 173-X, 174-X-01, 175-X-01, 184-X-01, 185-X-01, 186-X-01, 644-X-01, 645-X-01, 654-X-01, 654, 654-X, 654-B, 655-X-01, 664-X-01, 664-X, 664, 664-B, 674-X-01, 674-X, 674, 674-B, 675-X-01.

7096-2PK

FITS: 162-X-01, 163-X-01, 166-X-01, 665-X-01, 665-X, 665, 665-B.

7248-2PK FITS: 116-3, 116-5, R-116.

7250-2PK

FITS: 136-X-01, 136-X, R-136. 156-X-01, 156-X, R-156.

7250-2PK FITS: 116-X-01, 158-X, R-158, 7252-2PK

FITS: 154, 154-X, R-154,

7900-2PK

FITS: 115-X-01, 115-X, R-115, 157-X. R-157.

7902-2PK

FITS: 165-X-01, 176-X-01, 655, 655-X, 675, 675-X, 684-X-01, 684, 684-X.

7904-2PK

FITS: 685-X-01, 685-X.

918-2PK

FITS: 162-X, 162, 163-X, 163

932-2PK FITS: 165-X 186-X 630 630-X

932-2PK

FITS: 160-X, 160, 161-X, 161, 164, 164-X, R-164, R-164-B, 175-X. 185-X. 624. 624-X.

7010-2PK

FITS: 174, 174-X, R-174, R-174-B, 184, R-184, R-184-B.

7011-2PK FITS: 176-X

7901-2PK

FITS: 166-X.

921-4PK - Ball Studs 4-Pack

Fits all KNAACK® & WEATHER GUARD® Gas Springs

*Model Number Color Coating: X = 0 (Clear), 3 (White), 5 (Black)

weather guard

INDUSTRY-LEADING SECURITY Industry-Leading Security

UNMATCHED DURABILTY AND RELIABILITY

MAXIMUM ORGANIZATION AND PRODUCTIVITY



LIMITED LIFETIME WARRANTY

Knaack LLC (the Manufacturer) warrants to the original purchaser, only, that WEATHER GUARD® truck products (the "WEATHER GUARD Product") will be free from defects in material and workmanship from the date of purchase and continuing for the expected lifetime of the WEATHER GUARD Product. This warranty applies to all WEATHER GUARD product except E-LINE® Products, which have a 10-year warranty. Please call our customer service department toll free at 1.800.456.7865 with any questions or comments.

DO NOT use these products for storing or transporting flammables, explosives, hazardous materials or waste, such as gasoline, solvents, gun powder, dynamite, gases or any tanks, torches or gas powered equipment. These products are intended and safe for storing and transporting small tools and other non-combustible, non-flammable materials. Any modification made to, or unintended use of, these products may create a dangerous condition causing death, serious bodily injury or property damage.

NOTICE

Any modification or unintended use of these products shall immediately void all manufacturers warranties. Manufacturer disclaims all liability for injuries to persons or property resulting from any modification to, or unintended use of these products.

For U.S. Terms and Conditions of Sale please reference form number 78-1117. For Canada Terms and Conditions of Sale please reference form number 78-1145.

For more information: US – visit www.weatherguard.com or call 800.456.7865 CANADA – visit www.weatherguard.ca or call 888.562.2251

